Original article

Inequality in analgesic prescription in Spain. A gender development issue

Elisa Chilet-Rosell^{a,b,*}, M. Teresa Ruiz-Cantero^{a,b}, José Fernández Sáez^{a,b}, Carlos Álvarez-Dardet^{a,b}

^a Group of Public Health Research, University of Alicante, Alicante, Spain

ARTICLE INFO

Article history: Received 28 December 2011 Accepted 27 April 2012 Available online 12 June 2012

Keywords: Gender development Sex differences Analgesics

Palabras clave: Desarrollo de género Diferencias por sexo Analgésicos

ABSTRACT

Objectives: It is well known that sex differences in analgesic prescription are not merely the logical result of greater prevalence of pain in women, since this therapeutic variability is related to factors such as educational level or social class. This study aims to analyse the relationship between analgesic prescription and gender development in different regions of Spain.

Methods: Cross-sectional study of sex-differences in analgesic prescription according to the gender development of the regions studied. Analgesic prescription, pain and demographic variables were obtained from the Spanish Health Interview Survey in 2006. Gender development was measured with the Gender Development Index (GDI). A logistic regression analysis was conducted to compare analgesic prescription by sex in regions with a GDI above or below the Spanish average.

Results: Once adjusted by pain, age and social class, women were more likely to be prescribed analgesics than men, odds ratio (OR) = 1.74 (1.59-1.91), as residents in regions with a lower GDI compared with those in region with a higher GDI: OR_{Women} = 1.26 (1.12-1.42), OR_{Men} = 1.30 (1.13-1.50). Women experiencing pain in regions with a lower GDI were more likely than men to be treated by a general practitioner rather than by a specialist, OR = 1.32 (1.04-1.67), irrespective of age and social class.

Conclusions: Gender bias may be one of the pathways by which inequalities in analgesic treatment adversely affect women's health. Moreover, research into the adequacy of analgesic treatment and the possible medicalisation of women should consider contextual factors, such as gender development.

© 2011 SESPAS. Published by Elsevier España, S.L. All rights reserved.

Desigualdad en prescripción de analgésicos en España. Una cuestión de desarrollo de género

RESUMEN

Objetivos: Las diferencias por sexo en la prescripción de analgésicos no son simplemente el resultado lógico de una mayor prevalencia del dolor en las mujeres (ya que se relaciona con factores como la educación o la clase social). El objetivo de este estudio fue analizar la relación entre la prescripción de analgésicos y el desarrollo de género de las regiones de España.

Métodos: Estudio transversal de las diferencias por sexo en la prescripción de analgésicos en función del desarrollo de género de las regiones. La prescripción de analgésicos, el dolor y las variables demográficas se obtuvieron de la Encuesta Nacional de Salud de 2006. El desarrollo de género se midió con el Índice de Desarrollo al Género (IDG). Se realizó un análisis de regresión logística para comparar la prescripción de analgésicos por sexo en las regiones con IDG mayor o menor que la media española.

Resultados: Independientemente del dolor, la edad y la clase social, las mujeres tienen mayor probabilidad de prescripción de analgesia que los hombres, con una odds ratio (OR) = 1,74 (1,59-1,91), así como los residentes de las regiones con menor IDG en comparación con los de regiones con mayor IDG: $OR_{Mujeres} = 1,26 (1,12-1,42)$, $OR_{Hombres} = 1,30 (1,13-1,50)$. Las mujeres que padecen dolor en regiones de menor IDG tienen más probabilidades de ser tratadas por un médico y no por un especialista, con una OR = 1,32 (1,04-1,67)

Conclusiones: El sesgo de género puede ser una vía por la cual las desigualdades en el tratamiento analgésico afecta negativamente a la salud de las mujeres. La investigación sobre la conveniencia de la analgesia y la medicalización de las mujeres debería incluir factores de contexto, como el desarrollo de género.

© 2011 SESPAS. Publicado por Elsevier España, S.L. Todos los derechos reservados.

^b CIBER of Epidemiology and Public Health (CIBERESP), Spain

^{*} Corresponding author. *E-mail address*: elisa.chilet@ua.es (E. Chilet-Rosell).

Introduction

Consistent with the greater prevalence of pain in women, epidemiological studies have shown that they report a significantly higher use of analgesics than men.^{1,2} Accordingly, pain should logically be the main reason for analgesic prescription. However, the literature indicates that given the same pain intensity, women are more likely to be prescribed analgesics.³ Furthermore, for the same intensity, men are prescribed more aggressive treatment (for example, opioid-analgesia for men versus non-opioid analgesia for women).⁴ It is important to determine whether this difference is explained by adequate drug use or whether women are unnecessarily exposed to a much greater risk of adverse effects and dependency as they are more frequently prescribed with analgesics.⁵

It was during the 1990s that empirical evidence began to emerge regarding the possibly inappropriate treatment of women as a result of gender bias, indicating differential management of men and women with the same health problem.⁶ Of particular note are the gender bias studies related to the treatment of cardiovascular disease.⁷ At that time, much of the gender bias in health care could be explained by insufficient knowledge of this issue. However, given the amount of evidence published in the literature today, lack of knowledge can no longer explain the persistence of this problem.⁷ Furthermore, women's lack of access to specialist services and the symptomatic treatment they receive imply that the cause of the problem is being overlooked.^{8,9}

The therapeutic variability associated with the sex of patients experiencing pain is related not only to individual factors, such as marital status, educational level and lifestyle, 1,10 but also to factors linked to social inequalities such as ethnic group and social class. 11,12 A study conducted by Kawachi et al. 13 highlights the importance of gender inequalities for the social determinants of health and demonstrates the association with social status for women and morbidity for both sexes, according to geographic region within the same country. More recently, the final report of Sen et al.¹⁴ for the WHO Commission on Social Determinants of Health indicates that gender inequality undermines the physical and mental health of millions of girls and women worldwide, as well as that of boys and men. Furthermore, the association between the empowerment of women and community health indicators has been demonstrated, 15 based particularly on the woman's role as the primary caregiver within the family. Nevertheless, further research is necessary to determine which specific aspects of the empowerment of women effectively influence the health of the larger community.¹⁵

The Gender Development Index (GDI), created in 1995 by the United Nations, is the Human Development Index that differentiates the development of women and men as regards life expectancy at birth, as well as two important health determinants: education and income. 16 Recent studies have shown that clear regional inequalities exist within Spain. 17 Historically, northern regions have enjoyed greater economic and gender development 18 which, according to the literature cited above, suggests that analgesic prescription may be subject to gender bias in southern regions of Spain. The existence of gender bias in analgesic treatment poses some additional problems since national health services were created to reduce inequalities and to provide free services to all citizens regardless of their ethnic group, social class or gender. 19 In these equity-based systems, discrimination against over half the population — women— has more explicit political implications.

The literature on differential analgesic prescription for men and women has not focused to date on contextual determinants such as human development according to region of residence. Based on the Spanish National Health Survey 2006/2007, the aim of this study was to analyse factors associated with analgesic prescription

according to levels of gender development in Spain, considering pain, age and social class.

Methods

Design and source of data

We used individualised secondary data collected during the Spanish National Health Survey carried out in 2006 and 2007²⁰ which was conducted by the Spanish Statistics Institute under the aegis of the Ministry of Health and Social Policy. The format of this survey was adapted to meet the requirements of the guidelines for the development and criteria for the adoption of Health Survey instruments proposed by the European Commission.²¹ The survey covered a representative sample of Spain's non-institutionalised population residing in main family dwellings (households) and, in order to meet its aim of being able to furnish estimates with a certain degree of reliability at national and regional levels, a sample of 29,478 households was selected. Study subjects were selected by means of probabilistic multistage sampling, in which the first-stage units were the census sections, and the second-stage units were main family dwellings. Information was collected in home-based personal interviews. The methodology is described elsewhere.²⁰ A total of 29,478 adults (individuals aged at least 16 years old) of both sexes (14,459 men and 15,019 women) living in Spain were interviewed.

Using the data collected, this study presents a nationwide, descriptive, cross-sectional epidemiologic study of analgesic prescription.

Variables

The dichotomous dependent variable chosen was the answer "yes" or "no" to the question "In the last two weeks, have you taken any pain medication prescribed to you by a doctor?"

The independent variables collected in the study were primary socio-demographic characteristics such as age (divided into three categories: 16-44, 45-64, \geq 65 years), sex and occupational status, which was used as a proxy variable of social class (manual/non manual). 22

The variable pain confirmed by a doctor was created based on the answers to questions about different types of pain: "has a doctor confirmed that you are experiencing neck pain, lumbar pain or frequent headaches/migraine in the last 12 months?" We considered the answer affirmative if the interviewee answered "yes" to having being diagnosed with at least one of these types of pain.

The independent variable medical consultation was classified as dichotomous: consulting a general practitioner (people who answered that they had visited a general practitioner once or more in the last four weeks, and who had not seen a specialist) and seeing a specialist (people who responded that they had consulted a specialist once or more). This variable was created from two questions: "how many times have you visited a general practitioner in the last 4 weeks due to a complaint or a disease?" and "how many times have you consulted a specialist?" Although it was not possible to establish whether pain was the reason for visiting the general practitioner or specialist, this variable was only calculated for those subjects with pain diagnosed by a doctor and prescribed an analgesic. No reason for medical consultation was excluded.

With the aim of identifying gender inequalities within a country, province or region, the UN proposed the GDI. The GDI has been used to measure gender inequalities in health, as it includes life expectancy by sex as well as two determinants of health: educational level and purchasing power parity.¹⁶

Gender development is measured by calculating GDI values (0: low gender development index – 1: high gender development index). The GDI is the average of three sub-indices: the equally distributed life expectancy index, the equally distributed education index and the equally distributed income index, measured by the gross domestic product per capita, expressed as equally distributed purchasing power parity in US dollars.²³ For this study, we used a dichotomous classification of the 2005 GDI for the different regions in Spain: below national average in Spain (Andalusia, Asturias, the Canary Islands, Castile-La Mancha, Region of Valencia, Extremadura, Galicia, Murcia) or above (Aragon, the Balearic Islands, Cantabria, Castile and León, Catalonia, Madrid, Navarre, the Basque Country, La Rioja), based on previous work published in detail by our research team.¹⁸

This classification showed a north-south pattern whereby gender development in northern regions of Spain is above the national average whilst in the south it is lower.

In order to express the dimension and direction of the difference that exists between men and women in analgesic prescription, the gender gap was calculated as the difference between the percentage of analgesic prescription for women and men, and it was standardised by dividing this difference by the sum of both percentages.

Statistical analysis

Analgesic prescription patterns for women and men for the year 2006 were stratified by age, social class, the GDI for the area of residence in Spain, diagnosis of pain by a doctor and consultation with a general practitioner or a specialist. The χ^2 test and a contrast of proportional equality were used to determine the significance of differences between men and women.

To estimate the independent effect of sex on analgesic prescription, a non-conditional logistic regression model was used. We calculated the odds ratio (OR) and confidence intervals of 95% (Cl95%), adjusted for pain confirmed by a doctor, age and social class. We also calculated the association between analgesic prescription and sex for the different social classes (adjusted for age and pain) and for different age groups (adjusted for social class and pain). The same analysis was conducted for regions with a GDI above or below the Spanish average. Furthermore, the probability of analgesic prescription for men was calculated according to the GDI for their area of residence and for the different social classes and age groups, as it was for women.

In order to determine general practitioner and specialist consultation patterns according to sex for those individuals who responded in the affirmative to the question regarding pain confirmed by a doctor in the last 12 months, raw probability was calculated, together with probability adjusted for age and social class. The same analysis was conducted for regions with a GDI above or below the Spanish average.

The SPSS software package version 16 and EPIDAT were used for all calculations and statistical analyses.

Results

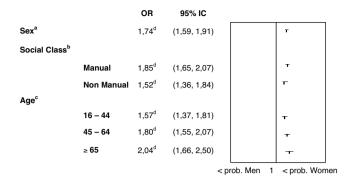
According to the 2006 Spanish HIS, a significantly higher proportion of women than men were prescribed analgesics by a doctor in the two weeks prior to the survey (gender gap 29%), with a 42.1% (6,324) prevalence of pain confirmed by a doctor in women and 25.1% (3,632) in men. Moreover, Table 1 shows that more women than men who had been prescribed analgesics suffered pain (gender gap 16.1%). The same sex-difference trends in analgesic prescription were observed for all age groups (increasing with age), social classes (higher in manual workers), regional levels of gender

Comparing analgesic prescription by sex and GDI of area of residence in Spain; according to age, social class and type of medical attention.

ıverage	Gender gap ^a	%	30.1	22.7	30.3 31.1	21.1	29.1	16.4	26.U 19.5	9.6
Regions of GDI higher than Spanish average	Men	(%) u	1067 (15.2)	409 (10.9)	379 (18.5) 279 (23.2)	386 (13.1)	614 (17.3)	589 (35.7)	478 (8.4) 343 (28.3)	305 (32.8)
DI higheı		z	7007	3754	2050 1203	2948	3542	1650	3337	929
Regions of G	Women	(%) u	2072 (28.3)	617 (17.3)	738 (34.6) 717 (44.1)	461 (20.1)	1041 (31.5)	1442 (49.7)	702 (42.0)	574 (39.8)
		z	7320	3562	2132 1625	2292	3310	2900	1672	1443
rerage	Gender gap ^a	%	28.3	23.1	29.4 29.4	26.4	26.0	15.9	16./ 21.7	15.9
Regions of GDI lower than Spanish average	Men	(%) u	1432 (19.3)	639 (15.5)	461 (22.3) 333 (27.0)	446 (16.9)	896 (21.4)	808 (41.0)	624 (11.3)	313 (34.8)
l lower th		z	7411	4115	2064 1232	2643	4190	1969	3442 1389	006
Regions of GD	Women	(%) u	2645 (34.5)	966 (24.8)	864 (40.9) 815 (49.5)		1312 (36.4)	1933 (56.5)	953 (48.5)	602 (48.0)
	>	z	7656	3898	2113 1645	1962	3605	3424	1966	1253
	Gender gap ^a	%	29.0	22.9	29.7 30.3	23.6	27.1	16.1	20.3	12.5
	Men	n (%)	2499 (17.3)	1048 (13.3)	840 (20.4) 611 (25.0)	832 (14.9)	1510 (19.5)	1401 (38.6)	776 (29.9)	619 (33.8)
		z	14419	7869	4114 2435	5592	7732	3632	2601	1829
	Women	(%) u	7217 (24.5) 15019 4717 (31.4) 14419		1602 (37.6) 1532 (46.7)	4254 1028 (24.1)	2353 (34.0)	3383 (53.4)	3638 1655 (45.5)	1176 (43.5)
	>	z	15019	7460	4245 3271	4254	6915	6339	3638	2697
	Total	(%) u	7217 (24.5)		2442 (29.1) 2144 (37.5)	1860 (18.9)	3864 (26.3)	4783 (48.0)	2434 (12.3) 2432 (39.0)	1794 (39.5)
		z	29438	15329	8359	9846	14647	9971	6239	4526
				Age (years) 16-44	45-64	Social class Non	manual Manual	Pain Yes	NO Attending by General	practi- tioner Specialist

Source of information: Spanish National Health Interview Survey 2006.

^a All differences between men and women are statistically significant (p < 0.001).



^aOR adjusted by pain confirmed by the doctor, age and social class.

Fig. 1. Probability to analgesic prescription in Spanish women compared to men, independently of pain confirmed by the doctor, age and occupation types.

development (higher in regions with a lower GDI) (p < 0.001) and according to the type of health care provision (higher for general practitioners than specialists) (p < 0.001).

The prevalence of pain experienced by women in the 12 months prior to the survey is higher than in men in regions with an above average gender development index (39.6% of women and 23.5% of men), and also in regions with a below average gender development index (44.7% of women and 26.6% of men). In Table 1, analgesic prescription data are broken down and presented according to the GDI of the autonomous regions of residence. The same sex-difference can be observed for analgesic prescription according to age, social class and type of health care provision (general practitioner or specialist) (p < 0,001).

In regions with a GDI below the Spanish average, pain was more prevalent (35.8%) than in those regions with a higher GDI (31%). Women living in lower GDI regions were prescribed analgesics at a greater rate than those living in regions with a higher GDI, according to age and social class. The same trend was also observed for men. It was only in the case of women that differences were detected in relation to health care provision by a general practitioner or specialist, since those who lived in lower GDI regions were more frequently attended by a general practitioner than women living in higher GDI regions (p <0.001) (Table 2).

When adjusting for pain confirmed by a doctor, age and social class (Fig. 1), there was still a greater probability of analgesic prescription for women than for men, OR = 1.74 (Cl95%: 1.59-1.91). Specifically, this was the case among individuals belonging to the manual class and for all age groups (Fig. 1). In particular, the probability of analgesic prescription for women over 65 was twice as high as for men.

In Figure 2, these results are broken down and presented according to the level of gender development in the area of residence. After adjusting for social class, age and pain, the probability of analgesic prescription was higher for women than for men in autonomous regions with a GDI above (OR = 1.71 [CI95%: 1.51-1.93]) and below the Spanish average (OR = 1.81 [CI95%: 1.58-2.08]). This difference can be observed in all social classes and age groups.

It can be seen in Figure 3 that, once adjusted for pain, social class and age, women living in regions with a lower level of gender development were more likely to be prescribed analgesics than those living in more gender-developed regions OR = 1.26 (CI95%: 1.12-1.42). The same pattern can be observed for social class after adjusting for pain and age. There was also a higher probability of analgesic prescription among men living in regions with a lower

Comparing analgesic prescription by gender development of the area of residence in Spain in women and men; according to age, social class and type of medical attention

	Women regions of than Span	Women living in regions of GDI lower than Spanish average	Women regions of than Span	Women living in regions of GDI higher than Spanish average	ď	Men living in regions of GDI k than Spanish av	Men living in regions of GDI lower than Spanish average	Men living in area of GDI higl than Spanish av	Men living in area of GDI higher than Spanish average	d
	z	n (%)	z	u (%)		z	n (%)	z	n (%)	
Age (years)	3808	966 (248)	3567	617 (173)	< 0.001	4115	639 (15 5)	3754	409 (10 9)	< 0.001
45-64	2113	864 (40.9)	2132	738 (34.6)	< 0.001	2064	461 (22.3)	2050	379 (18.5)	0.002
>65	1645	815 (49.5)	1625	717 (44.1)	0.002	1232	333 (27.0)	1203	279 (23.2)	0.033
Social class Non manual	1962	568 (29.0)	2292	461 (20.1)	< 0.001	2643	446 (16.9)	2948	386 (13.1)	< 0.001
Manual	3605	1312 (36.4)	3310	1041 (31.5)	< 0.001	4190	896 (21.4)	3542	614 (17.3)	< 0.001
Pain Yes	3424	1933 (56.5)	2900	1442 (49.7)	< 0.001	1969	808 (41.0)	1650	589 (35.7)	0.001
No	4232	712 (16.8)	4420	630 (14.3)	0.001	5442	624 (11.5)	5357	478 (8.4)	< 0.001
Attending by General practitioner	1966	953 (48.5)	1672	702(42.0)	< 0.001	1389	434 (31.2)	1212	343 (28.3)	0.1
Specialist	1253	602 (48.0)	1443	574(39.8)	< 0.001	006	313 (34.8)	929	305 (32.8)	0.4

Source of information: Spanish National Health Interview Survey 2006

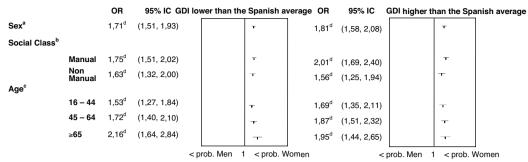
^bOR adjusted by pain confirmed by the doctor and age.

^cOR adjusted by pain confirmed by the doctor and social class

^dp value < 0.05.

^{95%} confidence intervals.

Source of information: Spanish Health Survey, 2006.



^aOR adjusted by pain confirmed by the doctor, age and social class.

Fig. 2. Probability to an algesic prescription in women compared to men living in Spanish regions with Gender Development Index higher o lower than National, independently of pain confirmed by the doctor, age and occupation types.

level of gender development OR = 1.30 (CI95%: 1.13-1.50), and among those from the manual social class.

Table 3 shows that in regions with a lower level of gender development, health care (general practitioner, or general practitioner and/or specialist) for people experiencing pain varied according to sex. Regardless of age or social class, women suffering pain are more likely than men to be seen by a general practitioner and not by a specialist (OR = 1.32 [CI95%: 1.04-1.67]).

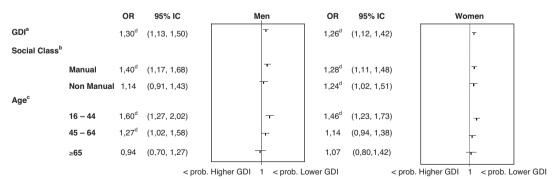
Discussion

Our results show that in Spain, analgesic prescription for men is frequent (17.3%), but much more so for women (31.4%). Being a woman and living in regions with a gender development index below the Spanish average are two factors that increase the probability of analgesic prescription. Our results suggest that women do not receive adequate care or attention for their symptoms and health needs; instead, their symptoms are treated with analgesics, and the potential health conditions causing the pain are dismissed or overlooked, preventing them from being referred to a specialist and/or receiving the correct treatment. The other significant finding was that, in these regions, women with pain who received analgesic prescription were more likely to be seen by a general practitioner alone, whereas men had a greater chance of being seen by a specialist. Thus, the main contribution of this study is the analysis

of trends regarding analgesic prescription in Spain from a gender perspective.

The limitations of this study include the fact that since the Spanish Health Survey was based on self-reports of pain, it is possible that gender differences as regards reporting behaviour may explain some of the sex differences observed in the prevalence of pain, since women usually report pain with more frequency than men and also express quality of pain differently.²⁴ Pain was measured using the questions in the Spanish Health Survey about migraine and chronic pain located in the back and neck. However, other regions of pain, such as joints, were not included. Nevertheless, the results of the European Pain Survey about location of pain indicate that the regions referred to in our study are among the most common.²⁵

Given that the questions specifically referred to the two weeks prior to our survey, there was less probability of memory bias regarding analgesic prescription, although self-reporting bias remained a possibility. Nevertheless, the frequency of analgesic prescription would have been even higher if the question had referred to the previous 12 months, as in the case of pain. He interpreting the results, we did not consider the interval between the questions regarding analgesic prescription and pain diagnosed by a doctor, and thus can only assume that the prescription was in fact related to the pain diagnosed 12 months previously, as these questions enquired about chronic pain. A similar situation arises as regards consultation with a general practitioner or a specialist, as we do not know whether or not said consultation was related



^aOR adjusted by pain confirmed by the doctor, age and social class.

Fig. 3. Probability of analgesic prescription in women and men living in regions with lower Gender Development Index compared with women and men living in areas of higher Gender Development Index, independently of pain confirmed by the doctor, age and occupation types.

^bOR adjusted by pain confirmed by the doctor and age.

^cOR adjusted by pain confirmed by the doctor and social class.

dp value < 0.05

^{95%} confidence intervals

Source of information: Spanish Health Survey, 2006.

^bOR adjusted by pain confirmed by the doctor and age.

COR adjusted by pain confirmed by the doctor and age.

dp value < 0.05

^{95%} confidence intervals.

Source of information: Spanish Health Survey, 2006.

Table 3Likelihood of being attended by general practitioner versus specialist according to GDI of the area of residence in population with pain and analgesic prescription.

	Attended by a general practitioner n (%)	Attended by a specialist n (%)	OR (CI95%)	p	ORaa (CI95%)	р			
Total									
Women	1233 (57.6)	857 (42.4)	1.23 (1.04, 1.44)	0.01	1.06 (0.88, 1.26)	0.5			
Men	443 (54.0)	378 (46.0)							
Living in regio	ons with GDI better than the Spanish average								
Women	509 (56.0)	400 (44.0)	1.09 (0.85, 1.39)	0.5	1.80 (0.61, 1.06)	0.1			
Men	193 (74.8)	165 (25.2)							
Living in regio	Living in regions with GDI worse than the Spanish average								
Women	720 (61.3)	455 (38.7)	1.36 (1.09, 1.69)	0.006	1.32 (1.04, 1.67)	0.02			
Men	248 (53.9)	212 (46.1)							

Source of information: Spanish National Health Interview Survey 2006.

OR: odds ratio; CI95%: confidence interval of 95%.

to pain or analgesia. In addition, we only analysed prescribed analgesics. However, although it might be thought that men are perhaps more likely to self-medicate, a recent study using data from the Spanish National Health Survey has shown that men do not in fact use analgesics without a prescription more frequently than women.²⁷ Despite these limitations, the Spanish National Health Survey has proven to be a valid and widely used tool for estimating drug prescription patterns. Nevertheless, these findings require confirmation by longitudinal studies using methods which explore potential causal factors.

According to the Spanish Health Survey of 2006, more women than men reported pain confirmed by a doctor. This finding is consistent with other studies and is the main factor which determines analgesic prescription.²⁸ It is important to draw attention to this fact since it has been observed that analgesic administration is less influenced by the discomfort of the person experiencing pain than by the doctor's preconceptions about the person in question.^{3,29} In practice, more women are prescribed analgesics than men,²⁹ even after adjusting for pain and age. This also remains the case after adjusting for social class, which several studies have shown to be associated with pain and prescription.^{4,11} This finding may indicate that analgesic prescription is not merely the logical result of greater prevalence of pain.

Doctors interpret symptoms differently, depending on whether these are presented by men or women.³⁰ Pain is a symptom related to a variety of illnesses and can be interpreted differently, including according to sex, which can lead to different therapeutic approaches.³¹ There are several gender differences with regard to aetiology, selected clinical characteristics and association of symptoms and signs with coronary heart disease in patients presenting chest pain in a primary care setting.³² This may translate into reduced awareness of the severity of an acute myocardial infarction, characterised by precordial pain which appears to be related to lower diagnosis rates of the condition before arrival at the hospital.³³ Therefore, doctors' different interpretations of pain in women may lead to inadequate treatment of their symptoms and an unsatisfactory response to their health needs.

The reasons given in the literature for higher levels of analgesic prescriptions to women than men include assertions that women are more sensitive to pain, are less tolerant of pain and have a greater need to report it.⁵ Perceiving and expressing pain more than men may lead to more prescriptions among women, and with greater frequency for low level pain, as occurs with other symptomatic medicines. However, several studies have demonstrated that this might depend on factors related to the doctor, who is more prone to offer drugs to female patients than to males with the same symptoms, regardless of gendered preconceptions.²⁴ Consequently, it is important to consider whether this difference implies a negative effect for women's health in terms of medicalisation or whether it is negative for men in terms of insufficient treatment.

Although the adequacy of analgesic prescription was not assessed in this study, the difference between women and men was not explained by differences in prevalence of pain, since our results were adjusted for pain.

The other main contribution of this study concerns those factors that influence analgesic prescription in relation to the level of gender development in the regions of residence. This finding has emerged irrespective of our results regarding individual patient factors such as sex, social class and age. Thus, in regions with the lowest GDI in the country, higher rates of analgesic prescription were found for both sexes. This finding may be explained by the greater prevalence of pain in these regions, coinciding with one of the few publications which has explored the relationship between gender development and health -the study Health Behaviour in School-Aged Children- which demonstrated that women living in countries with a lower gender development report experiencing certain complaints, such as headaches or abdominal pain, with more frequency.³⁴ However, the prevalence of pain does not entirely explain analgesic prescription since, once its effect has been eliminated, it remains the case that the lower the level of gender development, the higher the level of analgesic prescription, and that this is even more pronounced among women.

As regards an explanation for the higher levels of analgesic prescription for women than for men, especially among those women living in regions with a lower level of gender development, an argument which has been suggested in other studies may be pertinent here, namely, that it is due to a vicious circle of repeated visits at the same level of health care, with associated lack of access to specialist services and restriction to non-specific, symptomatic treatment (analgesics).³⁵

The results of this study can be associated with the body of research which has attempted to demonstrate that illness and treatment trends reflect the economic and political characteristics of each society and the various forms of social inequality. Gender inequality affects health and gender inequalities in health.³⁶ In this respect, it has been demonstrated that the empowerment of women and their participation in political, economic and social life is associated with lower mortality rates among both women and men, and with infant well-being. 15 Furthermore, it has been shown that women can experience problems related to the equality and quality of health care as regards access to specialist services, 33,37 one of the consequences of which is an increase in the prescription of symptomatic treatment. In relation to symptomatic treatment such as analgesics, a study in Spain (Catalonia) has shown that in a population with pain, women were attended more frequently by a general practitioner whereas men were referred more frequently to hospital.³⁸ This effect has already been reported for other health problems such as tuberculosis³⁹ or myocardial infarction.³³ These differences in referral are important, as our review of the literature suggests that specialists are more

^a Adjusted by age and social class.

knowledgeable about specific medical conditions, use more resources and may achieve better clinical outcomes.⁴⁰ Moreover, a Spanish study found that agreement between general practitioners and specialists regarding diagnosis of pathologies with less diagnostic criteria was moderate or low.⁴¹

This study makes a further contribution to knowledge in this field, specifically that women may be exposed to a double gender bias, the first deriving from the condition of being a woman and the second from the context of lower regional levels of gender development, the latter of which also affects men. This study is therefore important as it adds a contextual factor that conditions the treatment of pain, namely, the level of gender development in the area of residence. These findings need to be confirmed by longitudinal studies using methods which explore potential causal factors. Gender bias may be one of the pathways by which inequalities in analgesic treatment adversely affect women's health. Moreover, research into the suitability of analgesic treatment and the possible medicalisation of women should consider contextual factors, such as gender development, since these could involve a high price for women's health as well as inflated pharmaceutical costs in these times of economic crisis. In order to prevent gender bias amongst health professionals when treating pain, this issue should form part of medical school curricula.

What is already known?

It is well known that sex differences in analgesic prescription are not merely the logical result of greater prevalence of pain in women (since this therapeutic variability is related to factors as educational level or social class).

What this study adds to what was known?

This study adds a contextual factor conditioning treatment of pain: being a woman and living in areas with lower gender development are two independent determining factors which increase the likelihood of a physician deciding to prescribe analgesia. In these areas, women experiencing pain are less likely to be treated by specialists than men. Institutions conducting clinical practice guidelines and scientific societies should take steps to inform physicians about gender inequalities in analgesic prescription; and to place it in guidelines of medical practice.

Author's contribution

E. Chilet Rosell contributed to conception and design, acquisition and interpretation of data, drafting the article, revising it critically for important intellectual content and final approval of the version to be published. M.T. Ruiz Cantero contributed to conception and design, acquisition and interpretation of data, drafting the article, revising it critically for important intellectual content and final approval of the version to be published. J. Fernández contributed to conception and design, acquision analysis and interpretation of data, revising it critically for important intellectual content and final approval of the version to be published. C. Alvárez-Dardet contributed to conception and design, interpretation of data, revising it critically for important intellectual content and final approval of the version to be published.

Funding

This work has been partially financed by CIBER of Epidemiology and Public Health (CIBERESP), Spain.

Conflicts of interest

One of the authors (C. Álvarez-Dardet) is a member of the editorial board of the journal but has not taken part in the editorial process of the manuscript.

Acknowledgement

Thank you to Maica Rodríguez Sanz for her helpful comments.

References

- 1. Eggen A. Pattern of drug use in a general population: prevalence and predicting factors: the tromso study. Int J Epidemiol. 1994;23:1262–72.
- Antonov K, Isacson D. Use of analgesics in Sweden The importance of sociodemographic factors, physical fitness, health and health-related factors, and working conditions. Soc Sci Med. 1996;42:1473–81.
- Hambwerg K, Risberg G, Johansson E, et al. Gender bias in physicians management of neck pain: a study of the answers in a Swedish national examination. J Womens Health Gend Based Med. 2002;11:653–66.
- Chen EH, Shofer FS, Dean AJ, et al. Gender disparity in analgesic treatment of emergency department patients with acute abdominal pain. Acad Emerg Med. 2008;15:414–8.
- 5. Isacson D, Bingefors K. Epidemiology of analgesic use: a gender perspective. Eur J Anaesthesiol. 2002;19:5–15.
- Lenhart S. Gender discrimination: a health and career development problem for women physicians. J Am Med Womens Assoc. 1993;48:155–9.
- Ayanian JZ, Epstein AM. Differences in the use of procedures between women and men hospitalized for coronary heart disease. N Engl J Med. 1991;325: 221–5.
- Di Cecco R, Patel U, Upshur R. Is there a clinically significant gender bias in post-myocardial infarction pharmacological management in the older (>60) population of a primary care practice? BMC Family Practice. 2002;3:8.
- Ruiz-Cantero MT, Verdu-Deigado M. Gender bias in treatment. Gac Sanit. 2004;18 (Suppl. 1):118–25.
- Anderssin H, İngermar M, Ejlertsson G, et al. Chronic pain in a geographically defined general population: studies of differences in age, gender, social class and pain localization. Pain. 1993;3:174–82.
- 11. Rust G, Nembhard W, Nichols M, et al. Racial and ethnic disparities in the provision of epidural analgesia to Georgia Medicaid beneficiaries during labor and delivery. Am J Obstet Gynecol. 2004;91:456–62.
- Green C, Anderson K, Baker T, et al. The unequal burden of pain: confronting racial and ethnic disparities in pain. Pain. 2003;4:277–94.
- Kawachi I, Kennedy B, Gupta V, et al. Women's status and the health of women and men. Soc Sci Med. 1999;48:21–32.
- 14. Sen G, Östlin P, George A. Unequal, unfair, ineffective and inefficient. Gender inequity in health: why it exists and how we can change it. Final report to the WHO Commission on Social Determinants of Health. 2007. Geneve: WHO; 2007.
- Varkey P, Kureshi S, Lesnick T. Empowerment of women and its association with the health of the community. J Womens Health. 2010;19:71–6.
- United Nations Development Programme. Human development report 1995: gender and human development. New York, Oxford: Oxford University Press; 1995.
- 17. Martínez J, Cairó G. Gender and regional inequality in human development: the case of Spain. Fem Econ. 2004;10:37–64.
- Carrasco-Portiño M, Ruiz Cantero MT, Fernández Sáez J, et al. Desigualdades en el desarrollo geopolítico de género en España 1980-2005: un determinante estructural de la salud. Rev Esp Salud Publica. 2010;84:13–28.
- Marinker M, Mckee M. Health targets in Europe: policy, progress and promise. London: BMJ Books; 2002.
- Ministerio de Sanidad y Consumo. Encuesta Nacional de Salud 2006. [Internet] 2011. [Cited 2011 22nd December]. Available from: http://www.ine.es/jaxi/menu.do?L=0&type=pcaxis&path=%2Ft15/p419&file=inebase
- European Commission (EUROSTAT). Office for National Statistics. Guidelines for the development and criteria for the adoption of health survey (2005 edition). [Internet] 2011. [Cited 2011 22nd December]. Available from: http://ec.europa. eu/health/ph_information/dissemination/reporting/healthsurveys_en.pdf
- 22. Grupo de Trabajo SEE, Álvarez-Dardet C, Alonso J, Domingo A, et al. La medición de la clase social en ciencias de la salud. Barcelona: SG Editores; 1995.
- Herrero C, Soler A, Villar A, et al. Capital humano y desarrollo humano en España, sus comunidades autónomas y provincias, 1980-2000. Valencia: Instituto Valenciano de Investigaciones Económicas; 2004.
- 24. Hoffmann D, Tarzian A. The girl who cried pain: a bias against women in the treatment of pain. J Law Med Ethics. 2001;13:13–27.
- Breivik H, Collett B, Ventafridda V, et al. Survey of chronic pain in Europe: prevalence, impact on daily life, and treatment. Eur J Pain. 2006;10:287– 333
- Defrin R, Shramm L, Eli I. Gender role expectations of pain is associated with pain tolerance limit but not with pain threshold. Pain. 2009;145: 230-6.

- 27. Mesas AE, Llano JD, Magro IS, et al. Trends and factors associated with analgesics use in Spain from 1993 to 2006. Med Clin (Barc). 2011;137:55–61.
- 28. Weisse CS, Sorum PC, Sanders KN, et al. Do gender and race affect decisions about pain management? J Gen Intern Med. 2001;16:211–7.
- 29. Hirsh AT, George SZ, Robinson ME. Pain assessment and treatment disparities: a virtual human technology investigation. Pain. 2009;143:106–13.
- Malterud K. Symptoms as a source of medical knowledge: understanding medically unexplained disorders in women. Fam Med. 2000;32:603–11.
- 31. Green CR, Wheeler JRC, LaPorte F. Clinical decision making in pain management: contributions of physician and patient characteristics to variations in practice. J Pain. 2003;4:29–39.
- 32. Bosner S, Haasenritter J, Hani M, et al. Gender differences in presentation and diagnosis of chest pain in primary care. BMC Fam Pract. 2009;10:79.
- 33. Healy B. The yentl syndrome. N Engl J Med. 1991;325:274-6.
- Torsheim T, Ravens-Sieberer U, Hetland J, et al. Cross-national variation of gender differences in adolescent subjective health in Europe and North America. Soc Sci Med. 2006;62:815–57.

- 35. Green CR, Wheeler JRC. Physician variability in the management of acute postoperative and cancer pain: a quantitative analysis of the Michigan experience. Pain Med. 2003:4:8–20.
- 36. United Nations. Report of the fourth World Conference on Women. In: Beijing Declaration and Platform for Action. New York: United Nations; 1995.
- 37. Ruiz-Cantero MT, Vives-Cases C, Artazcoz L, et al. A framework to analyse gender bias in epidemiological research. J Epidemiol Commun Health. 2007;61:ii46–53.
- 38. Bassols A, Bosch I F, Baños J-E. How does the general population treat their pain? A survey in Catalonia, Spain. J Pain and Symptom Management. 2002;23:318–28.
- 39. Storla DG, Yimer S, Bjune G. A systematic review of delay in the diagnosis and treatment of tuberculosis. BMC Public Health. 2008;8:15.
- 40. Harrold LR, Field TS, Gurwitz JH. Knowledge, patterns of care, and outcomes of care for generalists and specialists. J Gen Intern Med. 1999;14:
- 41. Ruiz-Cantero MT, Ronda E, Álvarez-Dardet C. The importance of study design strategies in gender bias research: the case of respiratory disease management in primary care. J Epidemiol Commun Health. 2007;61:ii11–6.